

### How is Your Child Doing?

Sparkler is a FREE mobile app in English, Spanish, and Chinese for San Francisco families that helps parents support their children's growth from 0-5! It helps families check in on their children's development and spark healthy early learning. Parents can:



Use the app to complete the mobile Ages & Stages
Questionnaires® to understand your child's development.



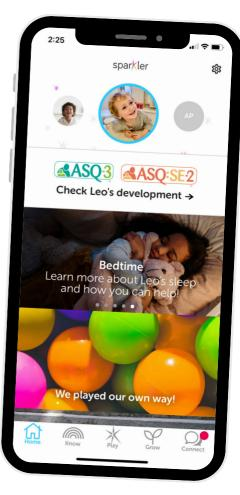
Get inspired to learn together through play. Library of ~2,000 off-screen activities to grow children's hearts, words, minds, and bodies!



Follow your child's progress. See all that you accomplish together!



Get handy nudges, plus answers to your questions about child development and parenting. Get help from your program or staff from Support for Families SF.



Download with QR Code. Use access code to register!





Your Access Code











#### **How to Get Started**

1

#### Download the app to your smartphone or tablet.


Go to the App Store or Google Play Store and download the app. You can search for the app or find it by scanning the QR code below.



2

#### Open the App. Tap "Create a new account."

Tap on "Email address" or another method to create your new account.

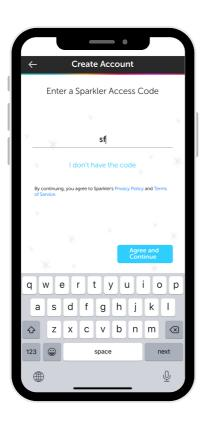




3

#### Enter your program's code.

This will connect you with your school or program.

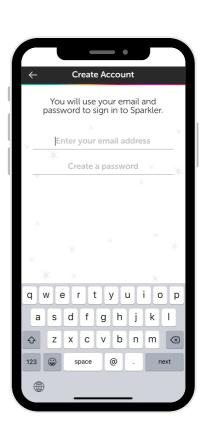






## Now it's time to set up the parent or caregiver's Sparkler account.

- Enter your email address and create a password you'll remember.
- Press next.
- On the following screen, enter your name and contact information







#### Set up your child's profile.

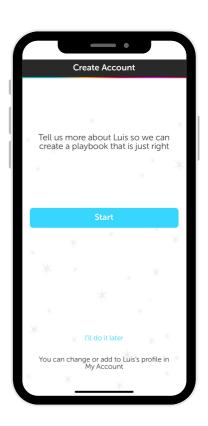


- Start with 1 child, between birth and age 5. You can add siblings later!
- The most important thing to share on this screen is your child's correct birth date (and weeks prematurity if your child is under 2 years old).
- The birth date allows Sparkler to assign the correct play content and developmental screening.



## Answer some optional questions...

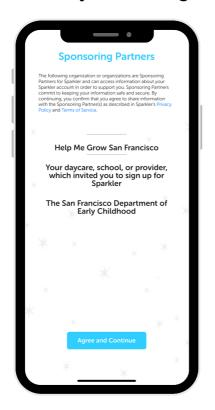
- about your understanding of child development,
- about how your family currently plays and learns together, and
- about how you learned about Sparkler!







## You'll see the names of the organizations that are "Sponsoring Partners."

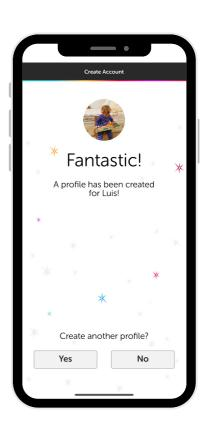


These are the organizations that are supporting you with Sparkler. They'll be able to see your screening results and play/engagement in order to offer your family support and resources.

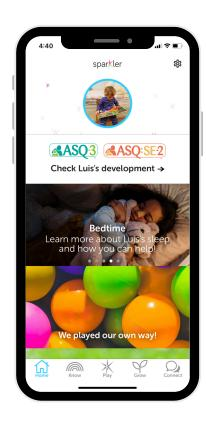


# You can create another child profile at this point if you have two kids aged 0-5. Or get started with the app.

- If you press "yes," you'll go back and add another child profile.
- If you press "no" you'll enter Sparkler.







## You're ready to spark your little one's early learning!

You successfully set up your Sparkler mobile account. Now it's time to:

- Answer the Ages & Stages Questionnaires® to check in on your child's early learning and development.
- Play to learn using Sparkler's 1000s of offscreen activities to grow your child's heart, words, mind, and body.
- Find tips to support your parenting.
- Get answers from experts who can help.
- Keep track of what you accomplish together.

#### Questions? Ask your program or reach out.

Sparkler: support@playsparkler.org